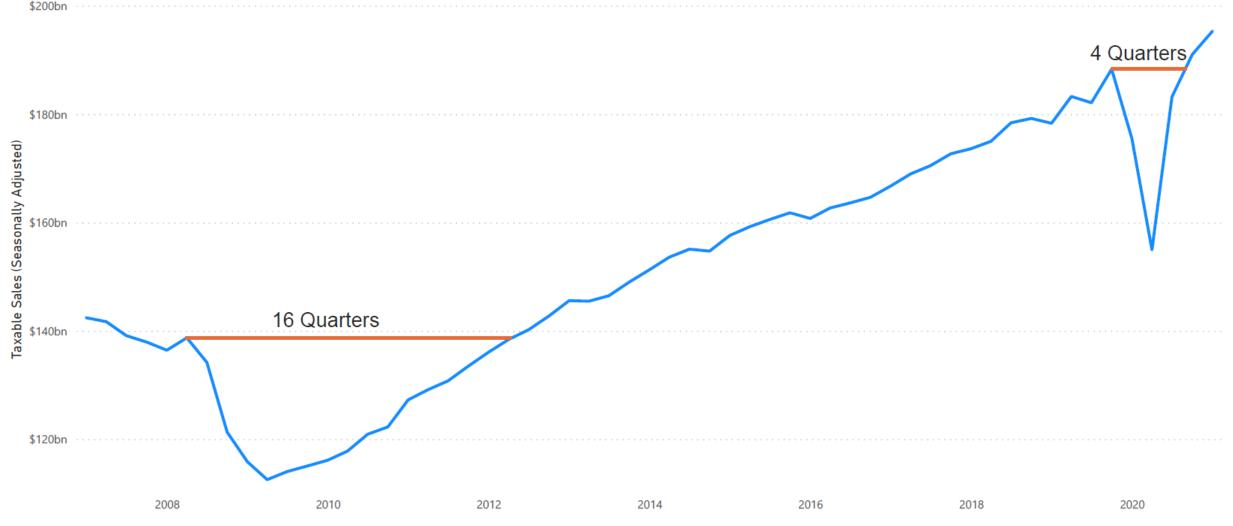


Tax Insights Quarterly 2021 Q2



A Tale of Two Recessions

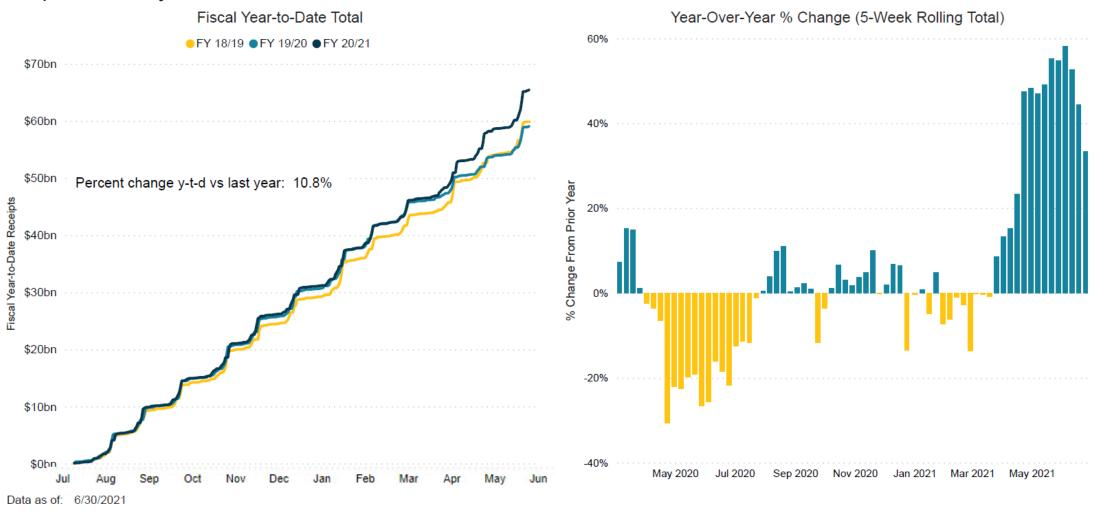
Unlike the Global Financial Crisis of 2008, the 2020 recession recovered at lightning speed.





Sales & Use Tax: Overall Cash Receipts

Despite the initial drop in the spring/summer of 2020, cash receipts rebounded and ended the year up over 10% from the prior fiscal year.

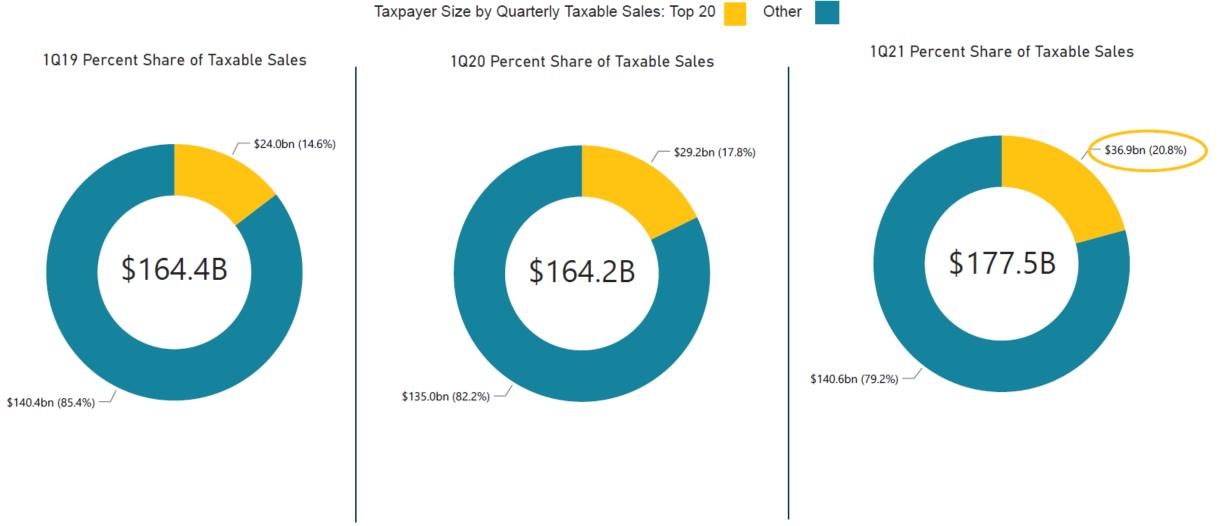


Note: Represents cash receipts (not tax return data). Excludes Department of Motor Vehicles payments, Franchise Tax Board payments, and other adjustments



Sales & Use Tax: Taxable Sales Concentration

The percentage of Sales and Use Tax collected from the largest taxpayers has steadily increased over time.

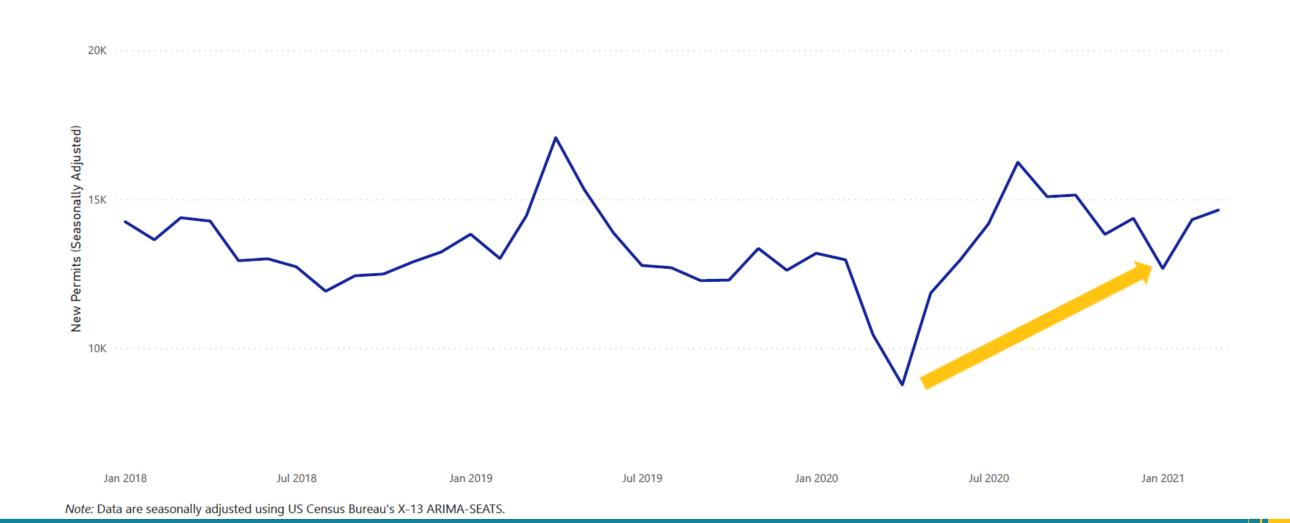


Note: 1Q21 data are preliminary; over 335,000 taxpayers filed a Sales and Use Tax return in 1Q21.



Sales and Use Tax: New Permits

New permits fell with the onset of Covid-19, but have since recovered.





Additional Resources

CDTFA Open Data Portal www.cdtfa.ca.gov/dataportal/

CDTFA Data Visualizations www.cdtfa.ca.gov/dataportal/visual.htm

CDTFA Research and Statistics Email Research@cdtfa.ca.gov



Disclaimer

The information provided herein is for general informational purposes only. The information is not advice and should not be treated as such. CDTFA does not assume any legal liability or responsibility, either express or implied, for the accuracy, completeness, or usefulness of any information contained herein.